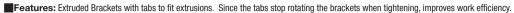
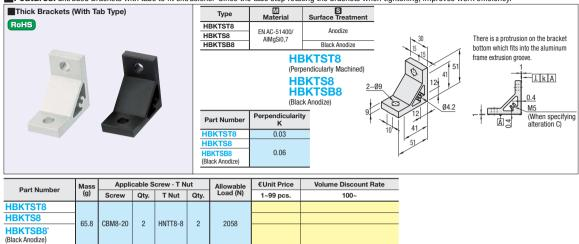
-Slot Type: HFS8-45 Series (Aluminum Frames 45 · 90 Square)-

HFS8-45 Series

\_\_\_\_\_


10





\* For repairing black anodizing, refer to P.748

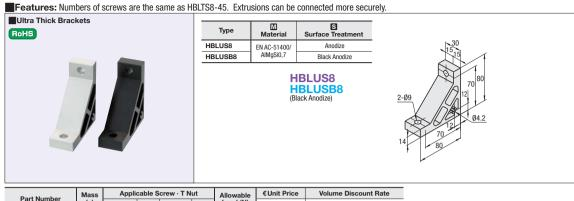
## Features: Aluminum Extruded Brackets. Good appearance designed to prevent dust build up.



	Part Number	Mass	Applie	cable S	crew · T N	lut	Allowable	Unit Price	Volume Discount Rate					
	Part Nulliber	(g)	Screw	Qty.	T Nut	Qty.	Load (N)	1~99 pcs.	100~					
	HBLTS8-45													
	CHBLTS8-45 (Clear Coating)	80	CBM8-20	2	HNTT8-8	2	2058							

				ii oneque													
Scalene B	rackets	;				Туре	•	M Material	Surface Treat	tment							
						HBLT	HBLTF8 EN AC-51400/AIMgSi0,7 Anodize										
0								HBLTF8		3-09 9 9 45-12 04.2							
Part Number	Mass	Applicable Screw · T Nut		Allowable	Unit Price	Volume Disc	count Rate	Example      Suitable for a narrow space.									
	(g)	Screw	Qty.	T Nut	Qty.	Load (N)	1~99 pcs.	100	)~								
HBLTF8	90	CBM8-20	3	HNTT8-8	3	2572											
										HBLTF8							

## Features: Extruded Brackets with Unequal Sides. Effective when strength is required in narrow clearances between extrusions.

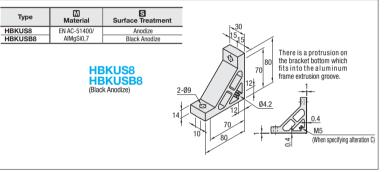


Part Number	Mass	Appli	cable S	crew · T N	ut	Allowable	€Unit Price	Volume Discount Rate				
Part Nulliber	(g)	Screw	Qty.	T Nut	Qty.	Load (N)	1~99 pcs.	100~				
HBLUS8												
HBLUSB8* (Black Anodize)	151	CBM8-25	2	HNTT8-8	2	2058						

\* For repairing black anodizing, refer to P748

## Features: Numbers of screws are the same as HBKTS8. Extrusions can be connected more securely.





Part Number	Mass	Appli	cable S	crew · T N	ut	Allowable	€Unit Price	Volume Discount Rate				
Part Number	(g)	Screw	Qty.	T Nut	Qty.	Load (N)	1~99 pcs.	100~				
HBKUS8	151		2	HNTT8-8	2							
HBKUSB8* (Black Anodize)		CBM8-25				2058						
* For repairing black anodizing, refer to <b>P748</b>												

	der ample	Part Number HBLUS8	Days to Shi	<sub>р</sub> 6	Days	2 Days	L≊ P.87	
Alt	eration	Bert Number - HBLUS8 -	(C · SET · S	ST · SEU · S SE	SU · SEP · S	SSP · SEC)		
Alterations	Code	Spec.	Applicable	Price	Alterations	Code	Sp	ec

	Alterations	Code	Spec.	Applicable Brackets	Price Adder	Alterations	Code	Spec.			Applicable Brackets		Price Adder					
			Adds a tap for a bracket for	HBLTS8-45	0,30			Supplie	es a set of ap	licable screws		SET	SST	SEU	SSU	SEP	SSP	<b>JEC</b>
	Mounting Holes for Cover		cover mounting. (M5 on Both Sides)	CHBLTS8-45	0,50	50	SET SST (Stainless Steel) SEU	and nu	ts for fixing th sion. (Adds to	e bracket to	HBLTS8-45							
	H BC	с	(Mounting screw P.644	HBKTS8	0,30			price)			CHBLTS8-45							
	or 0	Ŭ		HBLTF8	0,30	P.,		(Ex.) W	hen HBLTS8-4	5 is specified,							-	_
	4ou		Tapped Hole Position	HBLTF8 0,30 pus   HBKUS8 0,30 s s	s al set	Spring Nuts) SSU	Code	Screws	Nuts	HBKTS8								
	2			HBLUS8	0,30	Screws le as a s	(Pre-Assy. Insertion Spring Nuts Stainless Steel)	SET	CBM8-20	HNTT8-8	HBKTST8							
1						S e	SEP	SST	SCB8-20	HNTTSN8-8						$\vdash$	+	-
				E (Post-Assy. Insertion Sprin			(Post-Assy. Insertion Spring Nuts)	SEU	CBM8-20	HNTU8-8	HBLTF8							
				SSP	SSU	SCB8-20	SHNTU8-8	HBKUS8							_			
						Nut	(Post-Assy. Insertion Spring	SEP	CBM8-20	HNTP8-8	HDR030							
						₹_	Nuts Stainless Steel) SEC	SSP	SCB8-20	SHNTP8-8	HBKUSB8		Х		Х		Xľ	$\times$
		(Captured Washer					SEC	HCBST8-24	HNTT8-8					$\frown$		Ŧ		
							Screws · Nuts)		en specifying o		HBLUS8							
									TS8-45, check licable screws		HBLUSB8		X		X		$\times$	$\times$
(1) Screws for black anodized parts are HCBMTB (Trivalent Chromate Black) P641.																		

When -SET, -SEU or -SEP is specified, it is not RoHS compliant.

• CAD Data