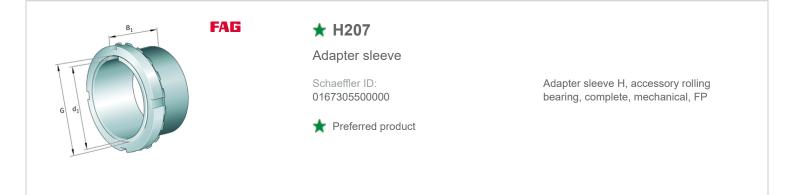
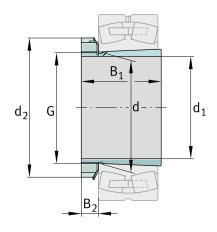
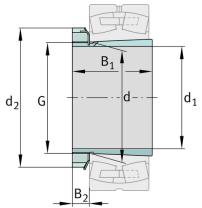
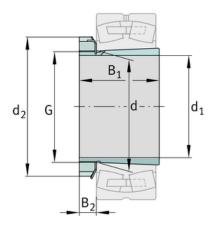
SCHAEFFLER



Technical information







Main Dimensions & Performance Data

d ₁	30 mm	bore diameter	
G	M35x1,5	Thread	
B ₁	29 mm	sleeve length	
	0,142 kg	Weight	
Dimensions			
d	35 mm	Bore diameter bearing	
d ₂	52 mm	Outside diameter nut	
B ₂	9,25 mm	Width nut and lock	
Additional information			
	KM7	Locknut	

KM7	Locknut
MB7	Fuse
1:12	Taper

The datasheet is only an overview of dimensions and basic load ratings of the selected product. Please always observe all further information and guidelines for this product. For further information you can use the contact form on our website.

