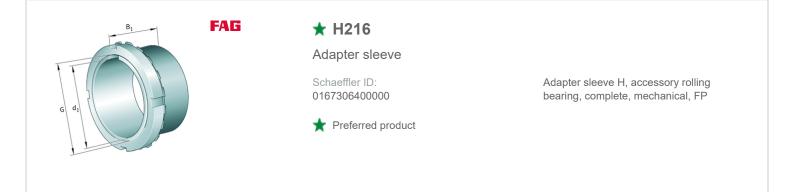
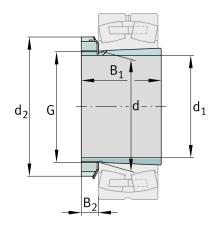
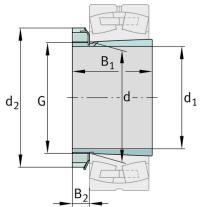
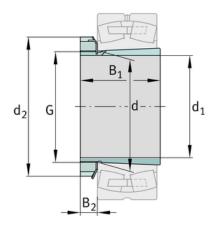
## SCHAEFFLER



## Technical information







## Main Dimensions & Performance Data

d <sub>1</sub>	70 mm	bore diameter		
G	M80x2	Thread		
B <sub>1</sub>	46 mm	sleeve length		
	0,91 kg	Weight		
Dimensions				
Dimensions				
<b>Dimensions</b>	80 mm	Bore diameter bearing		
	80 mm 105 mm	Bore diameter bearing Outside diameter nut		
d		C C		

## Additional information

KM16	Locknut	
MB16	Fuse	
1:12	Taper	

The datasheet is only an overview of dimensions and basic load ratings of the selected product. Please always observe all further information and guidelines for this product. For further information you can use the contact form on our website.

