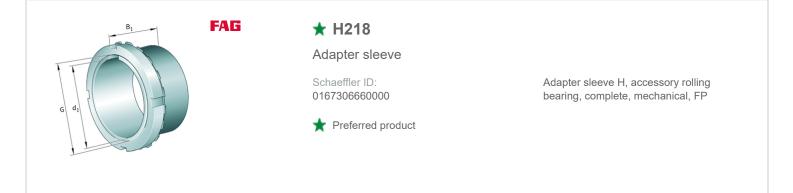
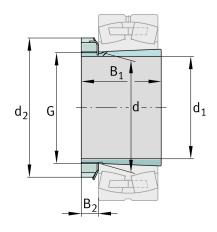
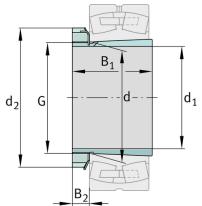
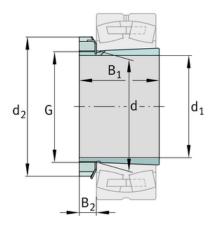
SCHAEFFLER



Technical information







Main Dimensions & Performance Data

d ₁	80 mm	bore diameter		
G	M90x2	Thread		
B ₁	52 mm	sleeve length		
	1,23 kg	Weight		
Dimensions				
Dimensions				
Dimensions	90 mm	Bore diameter bearing		
	90 mm 120 mm	Bore diameter bearing Outside diameter nut		

Additional information

KM	118	Locknut
MB	318	Fuse
1:1	2	Taper

The datasheet is only an overview of dimensions and basic load ratings of the selected product. Please always observe all further information and guidelines for this product. For further information you can use the contact form on our website.

