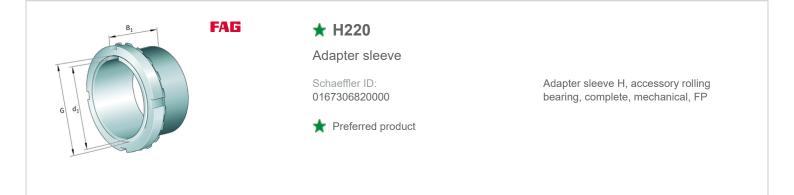
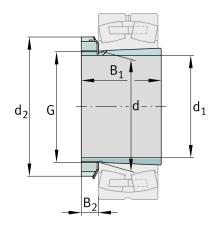
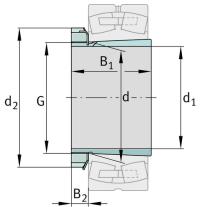
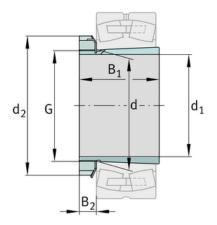
SCHAEFFLER



Technical information







Main Dimensions & Performance Data

1:12

d ₁	90 mm	bore diameter
G	M100x2	Thread
B ₁	58 mm	sleeve length
	1,608 kg	Weight
Dimension	s	
d	100 mm	Bore diameter bearing
d ₂	130 mm	Outside diameter nut
B ₂	19,75 mm	Width nut and lock
Additional information		
	KM20	Locknut
	MB20	Fuse

Taper

The datasheet is only an overview of dimensions and basic load ratings of the selected product. Please always observe all further information and guidelines for this product. For further information you can use the contact form on our website.

