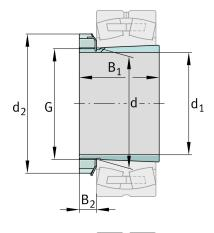
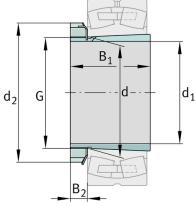
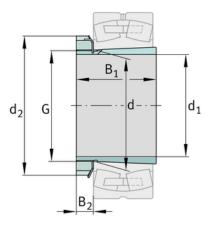


Technical information







Main Dimensions & Performance Data

d ₁	100 mm	bore diameter
G	M110x2	Thread
B ₁	105 mm	sleeve length
	2,74 kg	Weight

Dimensions

d	110 mm	Bore diameter bearing
d ₂	145 mm	Outside diameter nut
B ₂	20,75 mm	Width nut and lock

Additional information

KM22	Locknut
MB22	Fuse
1:12	Taper

