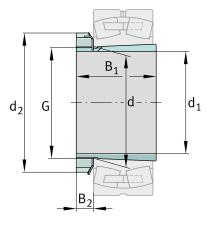
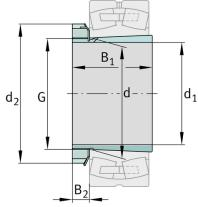
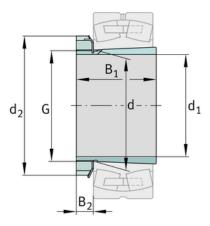


Technical information







Main Dimensions & Performance Data

d ₁	25 mm	bore diameter
G	M30x1,5	Thread
B ₁	31 mm	sleeve length
	0,106 kg	Weight

Dimensions

d	30 mm	Bore diameter bearing	
d ₂	45 mm	Outside diameter nut	
В2	8,25 mm	Width nut and lock	

Additional information

KM6	Locknut
MB6	Fuse
1:12	Taper

