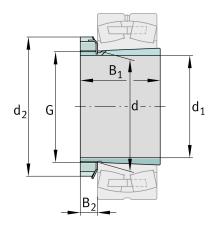
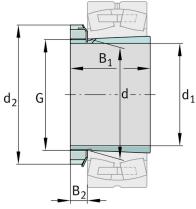
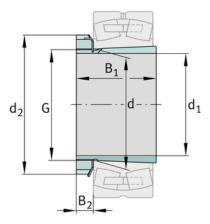


Technical information







Main Dimensions & Performance Data

d ₁	30 mm	bore diameter
G	M35x1,5	Thread
B ₁	35 mm	sleeve length
	0,142 kg	Weight

Dimensions

d	35 mm	Bore diameter bearing	
d ₂	52 mm	Outside diameter nut	
B ₂	9,25 mm	Width nut and lock	

Additional information

KM7	Locknut
MB7	Fuse
1:12	Taper

