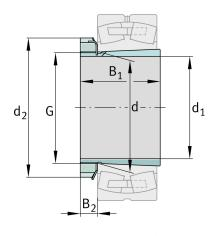
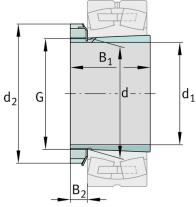
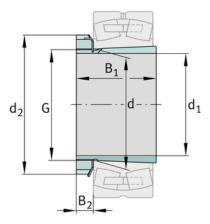


Technical information







Main Dimensions & Performance Data

d ₁	45 mm	bore diameter
G	M50x1,5	Thread
B ₁	42 mm	sleeve length
	0,003 kg	Weight

Dimensions

d	50 mm	Bore diameter bearing	
d ₂	70 mm	Outside diameter nut	
B ₂	12,25 mm	Width nut and lock	

Additional information

KM10	Locknut
MB10	Fuse
1:12	Taper

