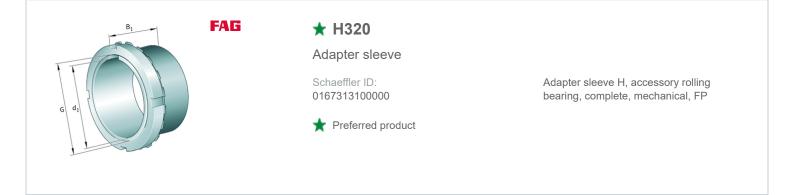
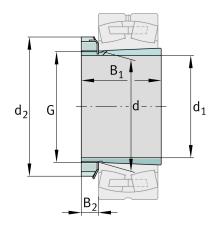
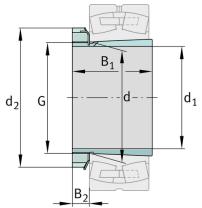
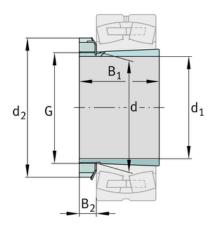
SCHAEFFLER



Technical information







Main Dimensions & Performance Data

1:12

| d 1 | 90 mm | bore diameter |
|------------------------|----------|-----------------------|
| G | M100x2 | Thread |
| B ₁ | 71 mm | sleeve length |
| | 1,694 kg | Weight |
| Dimensions | | |
| d | 100 mm | Bore diameter bearing |
| d ₂ | 130 mm | Outside diameter nut |
| B ₂ | 19,75 mm | Width nut and lock |
| Additional information | | |
| | KM20 | Locknut |
| | MB20 | Fuse |

Taper

The datasheet is only an overview of dimensions and basic load ratings of the selected product. Please always observe all further information and guidelines for this product. For further information you can use the contact form on our website.

