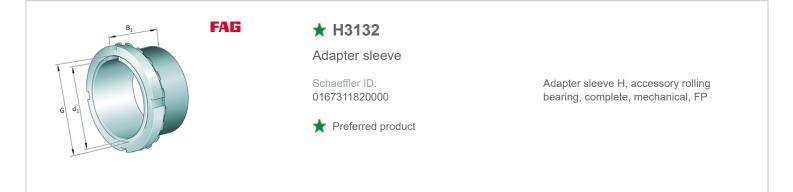
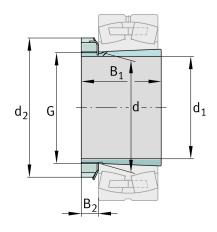
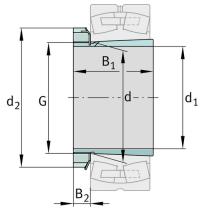
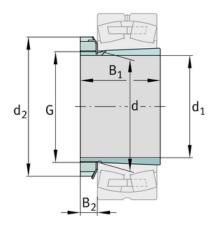
## SCHAEFFLER



## Technical information







## Main Dimensions & Performance Data

d <sub>1</sub>	140 mm	bore diameter
G	M160x3	Thread
B <sub>1</sub>	119 mm	sleeve length
	7,864 kg	Weight
Dimensions		
d	160 mm	Bore diameter bearing
d <sub>2</sub>	210 mm	Outside diameter nut
B <sub>2</sub>	27,5 mm	Width nut and lock
Additional information		
	KM32	Locknut
	MB32	Fuse
	1:12	Taper

The datasheet is only an overview of dimensions and basic load ratings of the selected product. Please always observe all further information and guidelines for this product. For further information you can use the contact form on our website.

