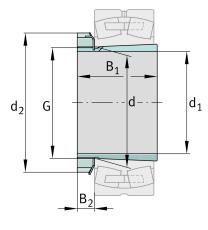
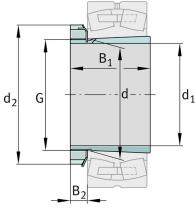
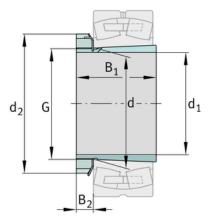


Technical information







Main Dimensions & Performance Data

d ₁	160 mm	bore diameter
G	M180x3	Thread
B ₁	131 mm	sleeve length
	9,885 kg	Weight

Dimensions

d	180 mm	Bore diameter bearing	
d ₂	230 mm	Outside diameter nut	
B ₂	29,5 mm	Width nut and lock	

Additional information

KM36	Locknut
MB36	Fuse
1:12	Taper

