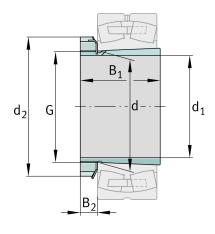
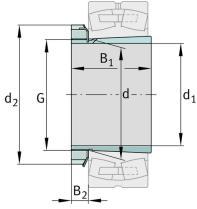
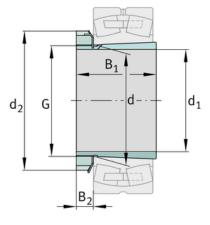


Technical information







Main Dimensions & Performance Data

d ₁	170 mm	bore diameter
G	M190x3	Thread
B ₁	141 mm	sleeve length
	11,1 kg	Weight

Dimensions

d	190 mm	Bore diameter bearing	
d ₂	240 mm	Outside diameter nut	
B ₂	30,5 mm	Width nut and lock	

Additional information

KM38	Locknut
MB38	Fuse
1:12	Taper

