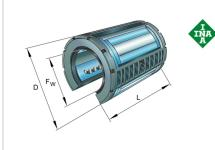
## SCHAEFFLER



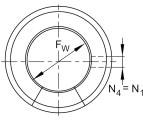
# KSO16-PP

### Linear ball bearing

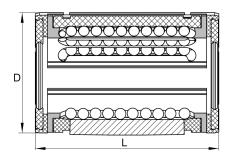
Schaeffler ID: 0067536980000

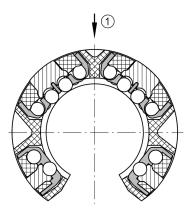
Linear ball bearings KSO..-PP, heavy load range, lip seals on both sides

# Technical information



KS16, 20 KSO16, 20



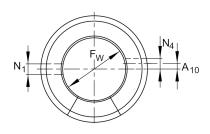


#### Main Dimensions & Performance Data

Fw	16 mm	Bore diameter of ball complement
D	26 mm	Outside diameter
L	36 mm	length
C <sub>max</sub>	1.430 N	load capacity dyn.
C <sub>0 max</sub>	1.550 N	load capacity stat.
	21,39 g	Weight

### Mounting dimensions

B <sub>2</sub>	10,1 mm	Width of sector opening	
N <sub>1</sub>	3 mm		
N 4	3 mm		
α	78 °	Angle of sector opening	
	6	Number of rows balls	



KS30, 40, 50 KSO30, 40, 50

