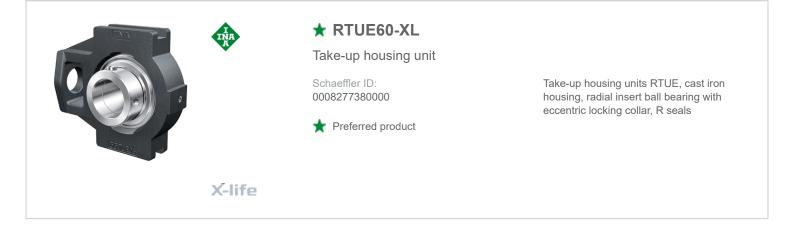
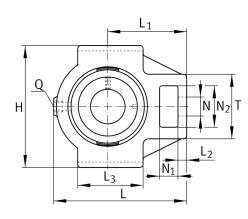
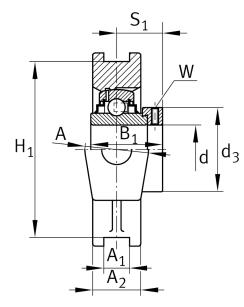
# SCHAEFFLER



### Technical information





#### Main Dimensions & Performance Data

| d              | 60 mm   | Bore diameter                 |
|----------------|---------|-------------------------------|
| Н              | 146 mm  | Height                        |
| L              | 186 mm  | Length total                  |
|                | 4,74 kg | Weight                        |
| Dimensions     |         |                               |
| L <sub>1</sub> | 118 mm  | Distance shaft axis           |
| L <sub>2</sub> | 19 mm   | Length fixed link             |
| L <sub>3</sub> | 100 mm  | Length guidance groove        |
| А              | 60 mm   | Width housing fixing side     |
| N 1            | 32 mm   | Width recess                  |
| N <sub>2</sub> | 63,5 mm | Height recess                 |
| Т              | 102 mm  | Height housing fixing side    |
| Q              | M6      | Connection thread lubrication |
| A <sub>2</sub> | 44 mm   | Width housing                 |

### Mounting dimensions

| A <sub>1</sub> | 22 mm    | Width guidance groove                    |
|----------------|----------|--|
|                | H13      | Width guidance groove clearance          |
| H <sub>1</sub> | 130 mm   | Distance guidance grooves                |
|                | 0,15 mm  | Upper distance guidance groove tolerance |
|                | -0,15 mm | Lower distance guidance groove tolerance |
| Ν              | 35 mm    | Fixing bore                              |
|                |          |  |

# Additional information

| TUE12         | Housing             |
|---------------|---------------------|
| GE60-XL-KRR-B | Bearing designation |

The datasheet is only an overview of dimensions and basic load ratings of the selected product. Please always observe all further information and guidelines for this product. For further information you can use the contact form on our website.