
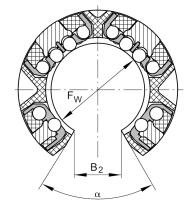
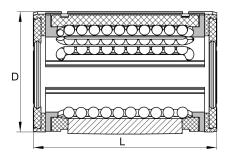
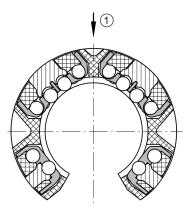
## SCHAEFFLER



## Technical information







# KSO50-PP

#### Linear ball bearing

Schaeffler ID: 0067538410000

Linear ball bearings KSO..-PP, heavy load range, lip seals on both sides

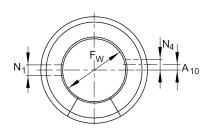
#### Main Dimensions & Performance Data

Fw	50 mm	Bore diameter of ball complement
D	75 mm	Outside diameter
L	100 mm	length
C max	15.100 N	load capacity dyn.
C <sub>0 max</sub>	13.900 N	load capacity stat.
	0,47 kg	Weight

### Mounting dimensions

B <sub>2</sub>	22,7 mm	Width of sector opening
A <sub>10</sub>	2,5 mm	Angle of sector opening
N 1	4,5 mm	
N 4	5 mm	
α	54 °	Angle of sector opening
	6	Number of rows balls

The datasheet is only an overview of dimensions and basic load ratings of the selected product. Please always observe all further information and guidelines for this product. For further information you can use the contact form on our website.



KS30, 40, 50 KSO30, 40, 50

