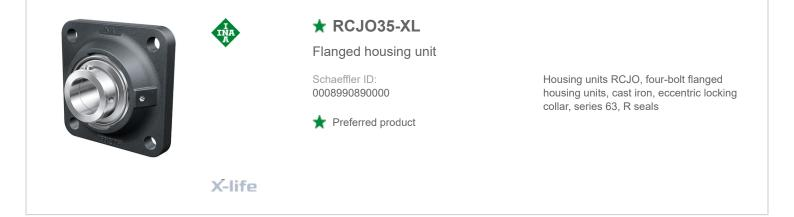
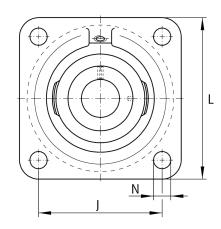
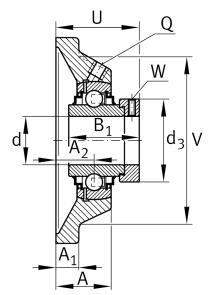
SCHAEFFLER



Technical information





Main Dimensions & Performance Data

d	35 mm	Bore diameter
L	135 mm	Flange width
U	53,4 mm	Total height unit
C _r	36.500 N	Basic dynamic load rating, radial
C _{Or}	20.900 N	Basic static load rating, radial
C _{ur}	1.090 N	Fatigue load limit, radial
	2,55 kg	Weight

Dimensions

А	31 mm	Height housing
A ₁	16 mm	Thickness of flange
A ₂	20 mm	Distance raceway
V	104 mm	Shoulder diameter housing
Q	M6	Connection thread lubrication
d ₃	55 mm	Outside diameter eccentric locking collar

Mounting dimensions

J	100 mm	Distance fixing bore
Ν	19 mm	Fixing bore
n	4	Number of screwing holes

Additional information

1	Number of housings
CJO07	Housing
GNE35-XL-KRR-B	Bearing designation