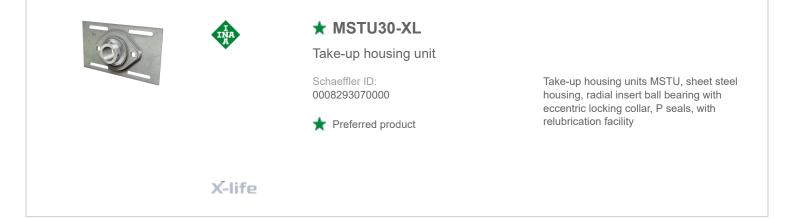
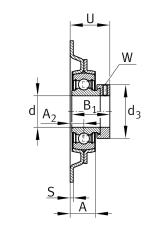
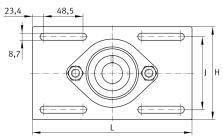
SCHAEFFLER



Technical information





Main Dimensions & Performance Data

d	30 mm	Bore diameter		
L	203,2 mm	Length total		
Н	114,3 mm	Height flange		
C _{0r G}	3.900 N	Load carrying capacity (housing)		
U	37,8 mm	Total height unit		
	0,84 kg	Weight		
Dimensions				
А	21,1 mm	Height housing		
A ₂	12,1 mm	Distance raceway		
S	2,5 mm	Thickness of flange		
Mounting dimensions				
J	89,2 mm	Distance fixing bore		
Additional information				

GEH62-MSTU	Housing
RAE30-XL-NPP-B	Bearing designation