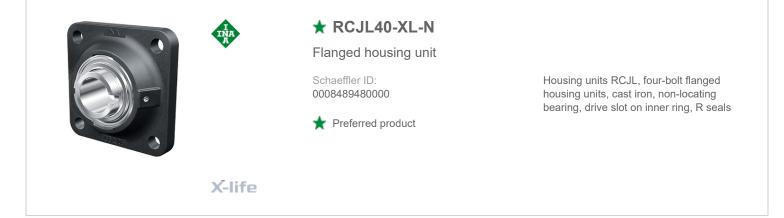
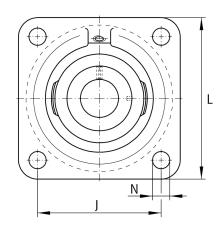
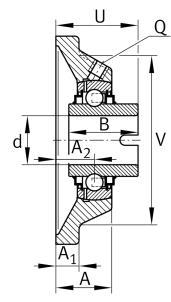
SCHAEFFLER



Technical information





Main Dimensions & Performance Data

d	40 mm	Bore diameter
L	130 mm	Flange width
U	51 mm	Total height unit
C r	32.500 N	Basic dynamic load rating, radial
C _{0r}	19.800 N	Basic static load rating, radial
C _{ur}	910 N	Fatigue load limit, radial
	1,86 kg	Weight

Dimensions

А	36,5 mm	Height housing
A 1	13 mm	Thickness of flange
A ₂	24 mm	Distance raceway
V	110 mm	Shoulder diameter housing
Q	M6	Connection thread lubrication

Mounting dimensions

J	101,5 mm	Distance fixing bore
Ν	14 mm	Fixing bore
n	4	Number of screwing holes

Additional information

1	Number of housings
CJ08	Housing
GLE40-XL-KRR-B	Bearing designation
KASK08	Protecting cap