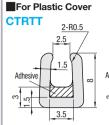
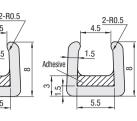
Compact Trims

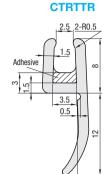
For Plastic Cover

Compact Trims for Plastic Cover with adhesive type capable of easy installation. Newly added Yellow Type is effective for alerting.









_		•
Adhesive	3.5	Adhesi
	2.2	

For Plastic Cover with Lip

2-R0.5

5.5

Time	MMaterial Material						
Туре	Main Body	Adhesive					
CTRTT CTRTTR	Thermoplastic Elastomer (TPE)	Sealant					

Material	PI	ope	erties
Item			TPF

Item	TPE	Adhesive
Specific Gravity	0.95	-
Heat Resistance	+135°C	+88°C
Low Temp. Resistance	-60°C	-15°C
Compression Set	15~25%	-
_		

$\overline{}$						
(T)TPE	does	not	produce	dioxin	when	burned

Part Number		Color	L (m)	Applicable Plate	Unit Price			
Туре	Т	Color	L (III)	Thickness	1m	3m	5m	
OTDTT	3.0		L1 L3 L5	2.5~3.5				
CTRTT	5.0	(Gray) Y (Yellow)		4.5~5.5				
CTRTTR	3.0			2.5~3.5				
	5.0			4.5~5.5				



Ordering Part Number - Color - L
Example CTRTT3.0 - G - L1 CTRTTR5.0 - Y - L3



Example








•Filling a Gap between Both Doors 1 CTRTT and CTRTTR are attached to the panel edge of both doors, filling a gap between panels.



•Filling a Gap on One Door CTRITTR is attached to the panel edge of one door.
Suitable for applications such as filling a gap with an object and insulating from splash and sound.



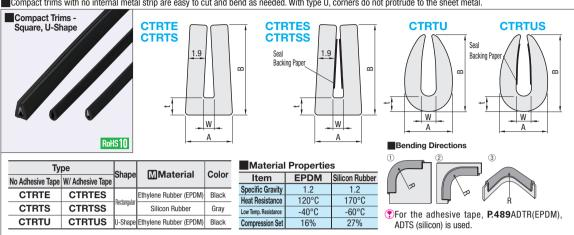
•Filling a Gap between Both Doors2 CTRTTR is attached to the panel edge of both doors, filling a gap between panels. (Either side can be opened first.)



Compact / Plastic Trims

Square / U-Shaped

Compact trims with no internal metal strip are easy to cut and bend as needed. With type U, corners do not protrude to the sheet metal.

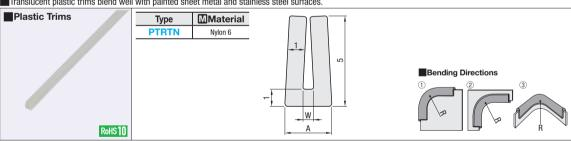


Compact Trims are available in 1m increment. Please note that ordering 5 pieces of L=75 means 5 rolls of 75 meter type.

Part Number		L	Λ	В	вw		Minimum Bending Radius mm					ce (1m)
Туре	Т	1mm Increment	Α	Ь	VV	١.	Bending Directions 1	Bending Directions 2	Bending Directions 3	Plate Thickness	No Adhesive Tape	W/ Adhesive Tape
Ethylene Rubber (EPDM) Rectangular	1.6		5.2	10	1.4	1.9			R30	1.0~1.6		
CTRTE	2.3		6	10	2.2	1.9			R40	2.0~2.3		
CTRTES (W/ Adhesive Tape)	3.2	L1~L75	6.9	10	3.1	1.9	R70	R50	N4U	3.0~3.2		
Silicon Rubber Rectangular	1.6		5.2	10	1.4	1.9	K/U	หอบ	R30	1.0~1.6		
CTRTS	2.3	' ' ' ' '	6	10	2.2	1.9			R40	2.0~2.3		
CTRTSS (W/ Adhesive Tape)	3.2	* W/ Adhesive Tape	6.9	10	3.1	1.9			N4U	3.0~3.2		
Ethylene Rubber (EPDM) U-Shape	8.0	*L1~L2	4	6	1	1.4				0.6~1.2		
CTRTU	1.6		4.4	7	1.4	1.4	R30	R30	R30	1.0~1.6		
CTRTUS (W/ Adhesive Tape)	2.3		5.3	8	2.1	1.5				2.0~2.3		



Translucent plastic trims blend well with painted sheet metal and stainless steel surfaces.



Part Number		L 1mm	۸	W	Minimur	Applicable		
Туре	No.	Increments	A W	Bending Directions 1	Bending Directions 2	Bending Directions 3	Plate Thickness	
	1		3.3	1.3	R150	R300	R200	1.0~1.1
PTRTN	2	10~2000	3.7	1.7				1.2~1.5
	3		4.4	2.4				1.6~2.2
	4		5.3	3.3				2.3~3.2



Part Number						Unit	Price							
Part Null	ibei		L 1mm Increments											
Type	T Selection	10~200	201~400	401~600	601~800	801~1000	1001~1200	1201~1400	1401~1600	1601~1800	1801~2000			
	1													
DTDTN	2													
PTRTN	3													
	4													