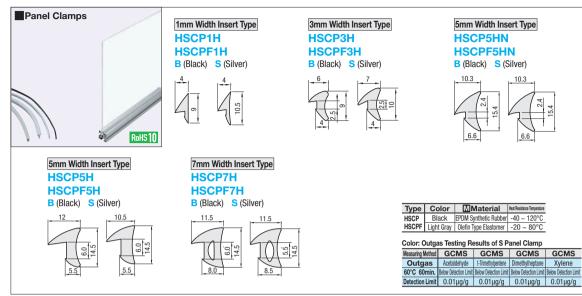
## **Panel Clamps**

## **Post-Assembly Panel Holders, Clamps for Panel Holders**



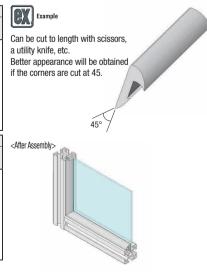
Standard Length													
Part Number						<b>B</b> (B	lack)	S (Ligi	nt Gray)	<b>B</b> (B	lack)	S (Ligh	nt Gray
				Fortunation	Applicable	Length 6m			Length 12m				
Туре	No.	Color	Length m	(Sorios)	Panel Thickness	Unit Price		Unit Price	Volume Discount Rate	Unit Price	Volume Discount Rate	Unit Price	Volume Discount Rate
						1 ~ 8 pc(s).	9~50	1 ~ 8 pc(s).	9~50	1 ~ 8 pc(s).	9~50	1 ~ 8 pc(s).	9~50
	1H			HFS5	5								
	зн			HFS5	3								
		В	6	HFS6	5								
HSCP	5HN	(Black)		HFS6	3								
пось	5H	s	12	HFS8	5								
		(Light Gray)		HFS8-45									
	7H	]		HFS8	3								
			HFS8-45	3									

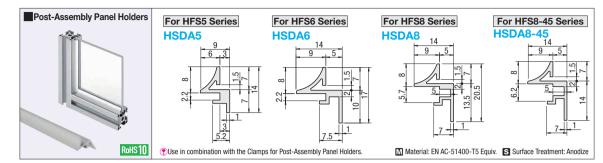
	Configurable Length								
ray)	Part					Applicable	B (Black)	S (Light Gray)	
	Numl	ber	Color	Length 1mm Increment	EXITUSION	Panel	Unit Price/m		
ume ount	Туре	No.		IIIIII IIIVI CIIICIII	(001100)	Thickness	1 ~ 70 pc(s).	1 ~ 70 pc(s)	
ate		1H			HFS5	5			
50		3Н			HFS5	3			
		ЗΠ	В		HFS6	5			
	HSCPF	5HN	(Black)	100~3000	HFS6	3			
	посег	5H	s	100~3000	HFS8	5			
		ЭП	(Light Gray)		HFS8-45	0			
		7H			HFS8	2			
		/H			HFS8-45	3			

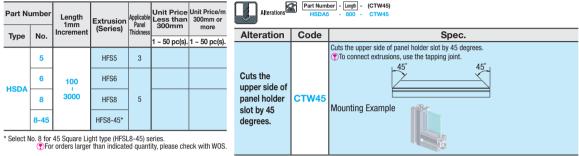


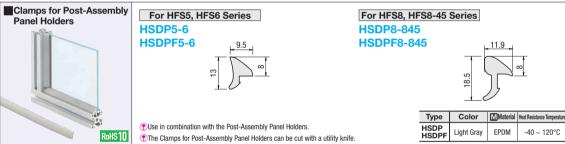
ĺ	Panel Plate Thickness 5mm						
Extrusion		HFS5	HFS6	HFS8 HFS8-45			
	Drawing	HSCP1H HSCPF1H	#SCP3H #SCP53H	HSCP5H HSCP5H 5 5 5 5 5 5 5 5 5 5 5 5 5 5 5 5 5 5 5			

Panel Plate Thickness 3mm									
Extrusion	HFS5	HFS6	HFS8 HFS8-45						
Drawing	#SCP3H #SCP53H	HSCP5HN HSCPF5HN	HSCP7H HSCPF7H						

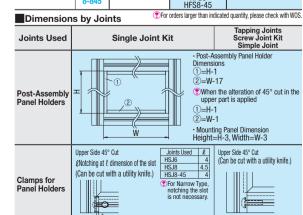




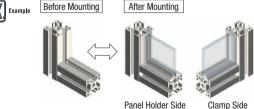




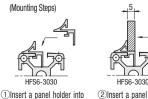








- Panel can be installed after extrusion is assembled.
- $\boldsymbol{\cdot}$  Panel replacement is easy without disassembling the extrusion.
- Clamps for Panel Holders can be cut with a utility knife.



the slot of the extrusion.





③Insert a clamp for panel holder into the gap.