

Distinctive features

Like the IR series, the IQ series is a range of sealed pushbutton switches with dia. 16 mm bushing. But IQ pushbuttons feature snap-in mounting for easier and faster installation. Momentary and latching versions are available.

Main features

- Snap-in mounting for easy installation
- Tactile feedback
- Sealed to IP67
- Illuminated or non-illuminated
- Square or round actuator
- Wide choice of actuator and illumination colours
- Flat round actuator for optional marking

Momentary versions

- Electrical function: NO
- Five terminal options, including screw terminals
- Silver contacts for screw terminal types
- Gold plated contacts for other types



Solder lug terminals Flyin



Flying lead terminals



Screw terminals

Latching versions

- Electrical function: OFF-ON
- Four terminal options
- Gold plated contacts



Solder lug terminals



APEM www.apem.com 1



Distinctive features and specifications



■ Snap-in mounting for easy installation

■ Momentary models

Illuminated or non-illuminated

☐ Flat round actuator for optional marking

☐ Sealed to IP67

ENVIRONMENTAL SPECIFICATIONS

• Front panel sealing: IP67 according to IEC 60529

Shock resistance: 100 g according to IEC 512-4, test 6c
Vibration resistance: 10-500Hz - 10 g according to IEC 512-4, test 6d

Salt spray: IEC 512-6, test 11f

• Operating temperature : -40°C to +85°C

ELECTRICAL SPECIFICATIONS

Max. current/voltage rating with resistive load :

Gold plated silver contacts (code 4): 200mA 48VDC

Silver contacts (code 2) - screw terminals : 4A 48VDC
 Electrical life at full load : 500.000 cycles

• Initial contact resistance : $100 \text{ m}\Omega$ max.

• Insulation resistance : 1 G Ω min. at 500VDC

Dielectric strength: 1.500 Vrms

LED COMPONENT SPECIFICATIONS				
LED colour	Forward current	Typ. forward voltage	Max. forward voltage	
Super red (LOS)	20mA	2,1V	2,3V	
Yellow (LOY)	20mA	2,1V	2,3V	
Green (L0G)	20mA	2,1V	2,3V	
Blue (LOB)	20mA	3,2V	3,8V	
White (LOW)	20mA	3,35V	4,25V	

A resistor must be series-connected by the user. Resistor value = supply voltage - LED forward voltage

LED forward current

On flying lead versions, the LED resistor can be integrated by APEM on request.

GENERAL SPECIFICATIONS

Panel thickness :

with flat seal : 2,20 mm (.088) max. without flat seal : 3 mm (.118) max.

• Total travel : 1,6 mm (.062) +/- 0,3 mm

Typical operating force: 4N +/- 2N

Mechanical life: 1.000.000 cycles
Soldering: 320°C max. for 3 sec.

MATERIALS

• Case: thermoplastic UL94-V0

Actuator : polyamide 6/6Bushing/bezel : polyamide 6/6

• Contacts :

4: silver, gold plated

2: silver (screw terminals)

Multi-wire lead AWG20,

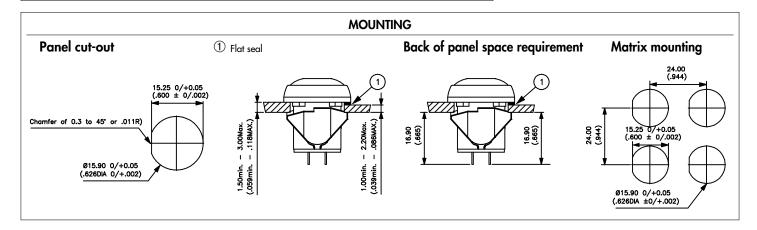
section 0.6 mm²

LED wire: AWG26,

section 0,12 mm²

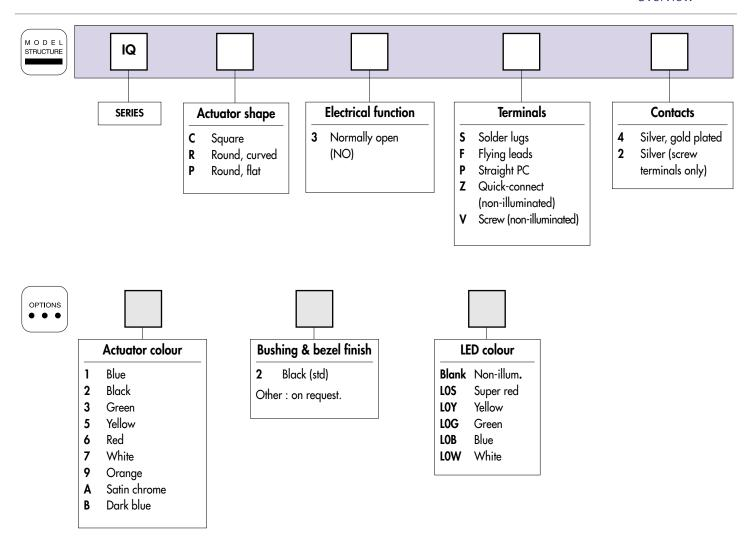
Lens: polycarbonate

Terminal seal : epoxy





Overview



ABOUT THIS SERIES

On the following pages, you will find successively: model structure of switches and options in the same order as in above chart

Dimensions: first dimensions are in mm while inches are shown as bracketed numbers.



NOTICE: please note that not all combinations of above numbers are available. Refer to the following pages for further information.



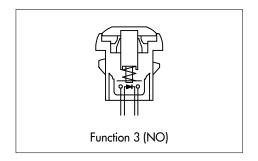
Mounting accessories: Standard hardware supplied: 1 flat seal



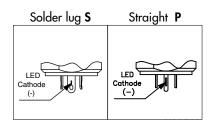
Packaging unit: 25 pieces for flying lead models - 40 pieces for other models

Sealed pushbutton switches - bushing Ø 16 mm - snap-in mounting - momentary

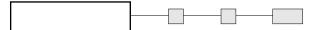
Round - illuminated



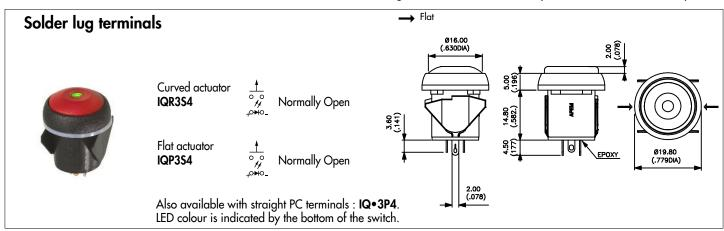
- Five LED colours
- Tin plated LED terminals
- Gold plated contacts

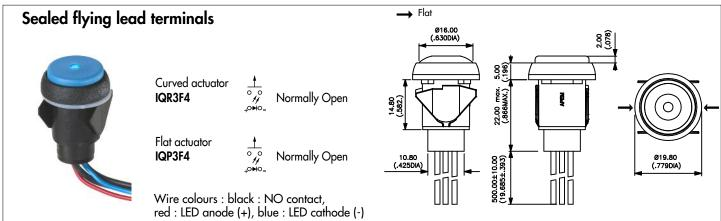




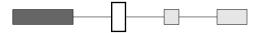


Actuator marking available on IQP models (symbol 12 mm max.). On request.



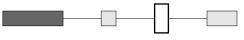


ACTUATOR COLOUR



1 : blue - 2 : black - 3 : green - 5 : yellow - 6 : red - 7 : white - 9 : orange - A : satin chrome - B : dark blue

BUSHING AND BEZEL FINISH



2: black (standard)

LED COLOUR

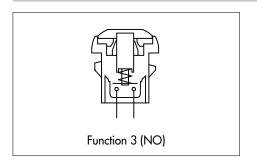


LOS: super red - LOY: yellow - LOG: green - LOB: blue

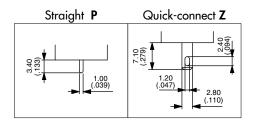
LOW: white



Round - non-illuminated



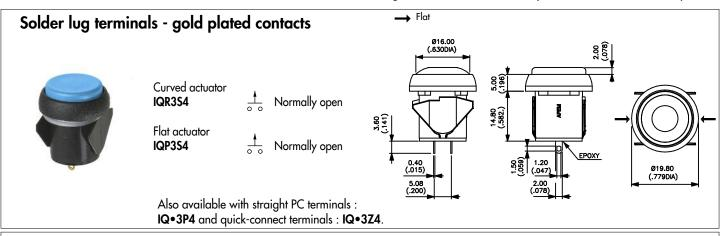
 Gold plated or silver contacts depending on terminal type





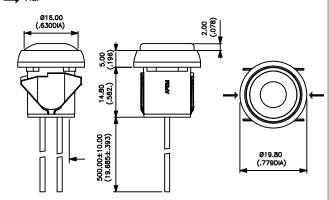


Actuator marking available on IQP models (symbol 12 mm max.). On request.









Screw terminals - silver contacts

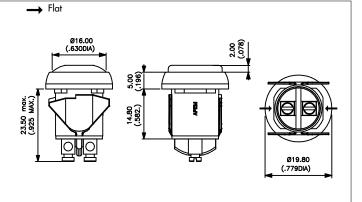


Curved actuator IQR3V2

Flat actuator IQP3V2

Normally open

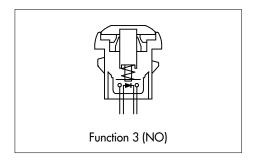
Normally open



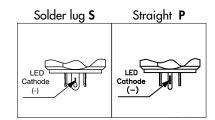
Actuator colour and bushing/bezel finish: select the desired codes on previous page.

Sealed pushbutton switches - bushing \emptyset 16 mm - snap-in mounting - momentary

Square - illuminated

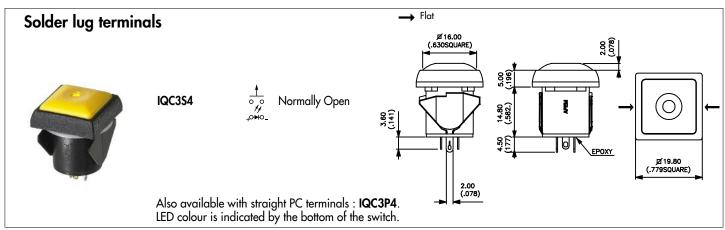


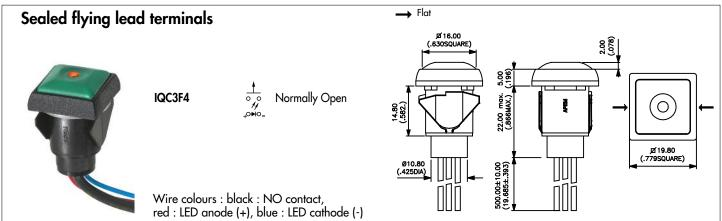
- Five LED colours
- Tin plated LED terminals
- Gold plated contacts



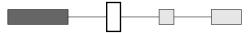








ACTUATOR COLOUR



1 : blue - 2 : black - 3 : green - 5 : yellow - 6 : red - 7 : white - 9 : orange - A : satin chrome - B : dark blue

www.apem.com

BUSHING AND BEZEL FINISH



2: black (standard)

LED COLOUR

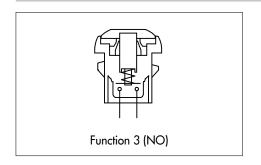


LOS: super red - LOY: yellow - LOG: green - LOB: blue LOW: white

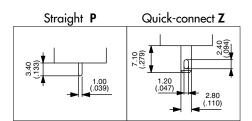
APEM



Square - non-illuminated

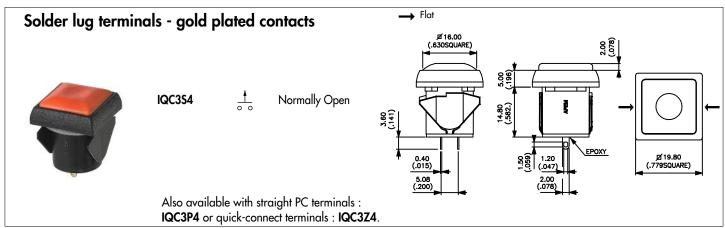


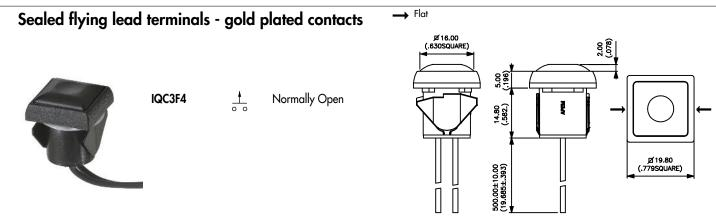
 Gold plated or silver contacts depending on terminal type

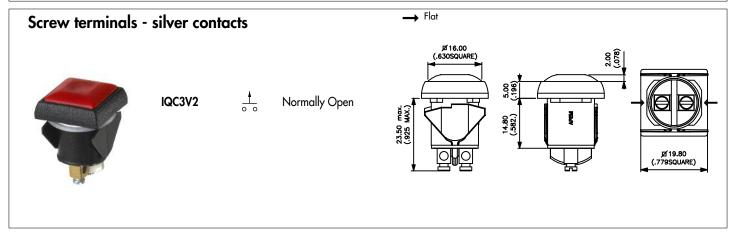












Actuator colour and bushing/bezel finish: select the desired codes on previous page.



Distinctive features and specifications



- Snap-in mounting for easy installation
- □ Latching action models
- □ Illuminated or non-illuminated
- ☐ Flat round actuator for optional marking
- ☐ Sealed to IP67

ENVIRONMENTAL SPECIFICATIONS

- Front panel sealing: IP67 according to IEC 60529
- Shock resistance: 100 g according to IEC 512-4, test 6c
 Vibration resistance: 10-500Hz 10 g according to IEC 512-4, test 6d
 Salt spray: IEC 512-6, test 11f
- Operating temperature : -40°C to +85°C

ELECTRICAL SPECIFICATIONS

- Max. current/voltage rating with resistive load : 100mA 24VDC 200.000 cycles
- Initial contact resistance : $100 \text{ m}\Omega$ max.
- Insulation resistance : 1 $G\Omega$ min. at 500VDC
- Dielectric strength: 1.500 Vrms between terminals

LED COMPONENT SPECIFICATIONS				
LED colour	Forward current	Typ. forward voltage	Max. forward voltage	
Super red (LOS)	20mA	1,95V	1,95V	
Yellow (LOY)	20mA	2V	2,05V	
Green (L0G)	20mA	3,2V	3,70V	
Blue (LOB)	20mA	3,2V	4V	

A resistor must be series-connected by the user.

Resistor value = <u>supply voltage - LED forward voltage</u>

LED forward current

On flying lead versions, the LED resistor can be integrated by APEM on request.

GENERAL SPECIFICATIONS

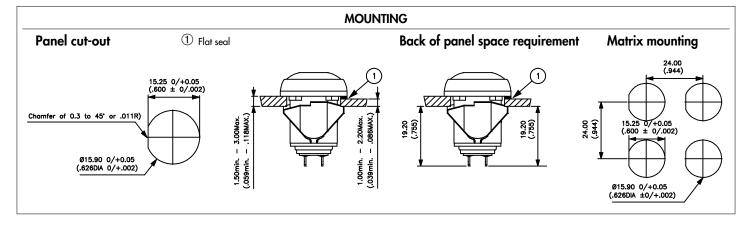
• Panel thickness:

with flat seal : 2,20 mm (.088) max. without flat seal : 3 mm (.118) max.

- Total travel : 2,5 mm (.098) +/- 0,3 mm
- Typical operating force: 5N +/- 2N
- Mechanical life: 200.000 cycles
 Soldering: 320°C max. for 3 sec.

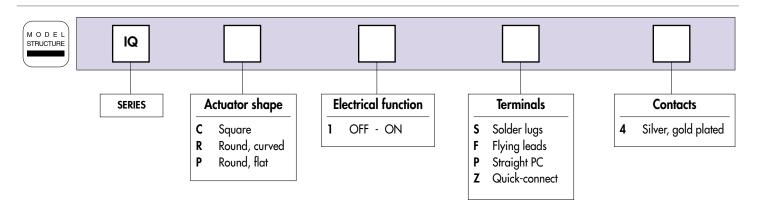
MATERIALS

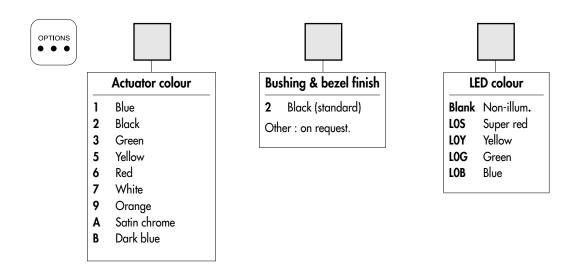
- Case: thermoplastic UL94-V0
- Plunger : polyamideBushing/bezel : polyamide
- Contacts : silver, gold plated
- Multi-wire lead AWG20. section 0,6 mm²
- LED wire: AWG26, section 0,12 mm²
- Lens: polycarbonate
- Terminal seal : epoxy





Overview





ABOUT THIS SERIES

On the following pages, you will find successively: model structure of switches and options in the same order as in above chart

Dimensions: first dimensions are in mm while inches are shown as bracketed numbers.



NOTICE: please note that not all combinations of above numbers are available. Refer to the following pages for further information.



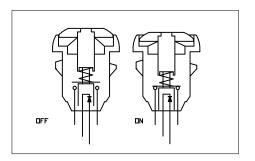
Mounting accessories: Standard hardware supplied: 1 flat seal



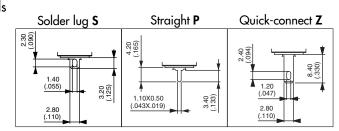
Packaging unit: 25 pieces for flying lead models - 40 pieces for other models

Sealed pushbutton switches - bushing Ø 16 mm - snap-in mounting - latching

Round - illuminated



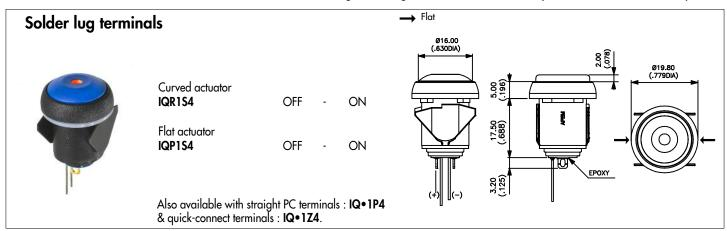
- Four LED colours
- Tin plated LED terminals
- Gold plated contacts

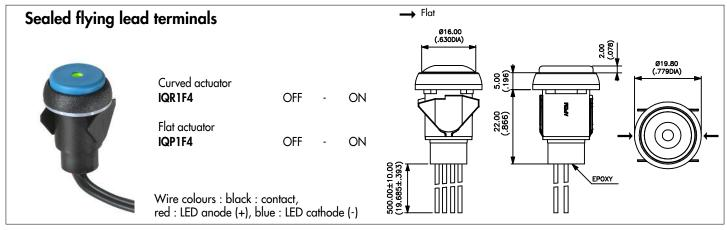




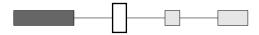


Plunger marking available on IRP models (symbol 12 mm max.). On request.





ACTUATOR COLOUR



1 : blue - 2 : black - 3 : green - 5 : yellow - 6 : red - 7 : white - 9 : orange - A : satin chrome - B : dark blue

BUSHING AND BEZEL FINISH



2: black (standard)

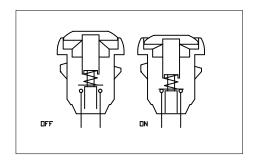
LED COLOUR



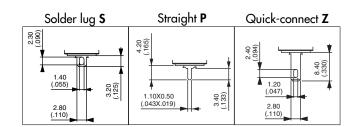
LOS: super red - LOY: yellow - LOG: green - LOB: blue



Round - non-illuminated



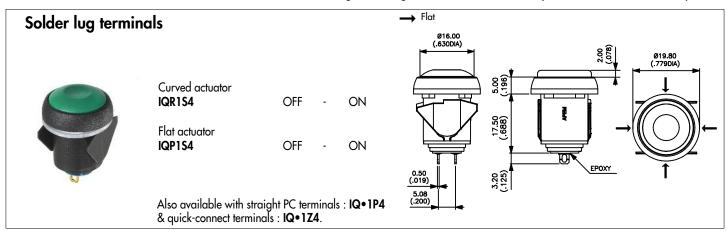
• Gold plated contacts

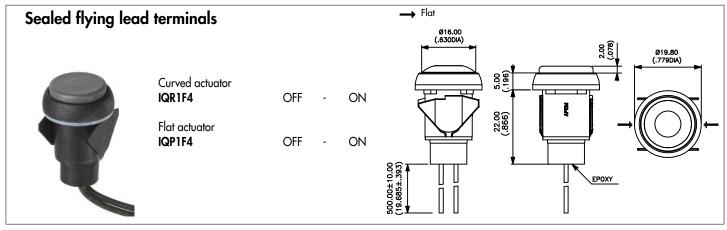


MODEL STRUCTURE



Plunger marking available on IRP models (symbol 12 mm max.). On request.





ACTUATOR COLOUR



1 : blue - 2 : black - 3 : green - 5 : yellow - 6 : red - 7 : white - 9 : orange - A : satin chrome - B : dark blue

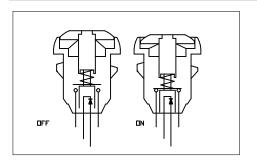
BUSHING AND BEZEL FINISH



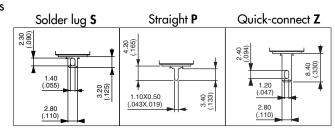
2: black (standard)

Sealed pushbutton switches - bushing Ø 16 mm - snap-in mounting - latching

Square - illuminated

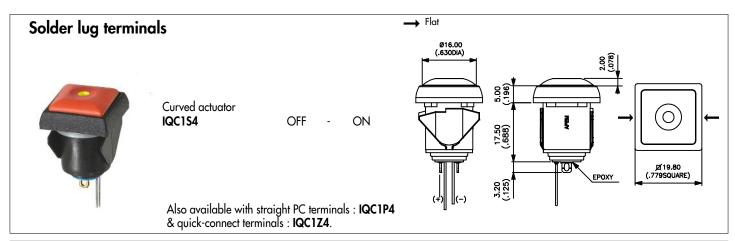


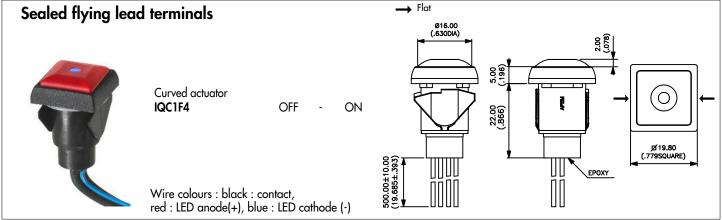
- Four LED colours
- Tin plated LED terminals
- Gold plated contacts




MODEL STRUCTURE







ACTUATOR COLOUR



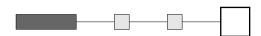
1 : blue - 2 : black - 3 : green - 5 : yellow - 6 : red - 7 : white - 9 : orange - A : satin chrome - B : dark blue

BUSHING AND BEZEL FINISH



2: black (standard)

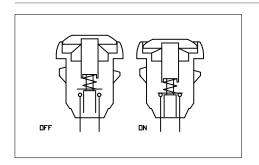
LED COLOUR



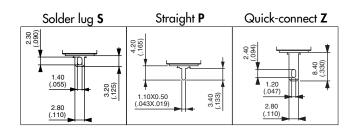
LOS: super red - LOY: yellow - LOG: green - LOB: blue



Square - non-illuminated

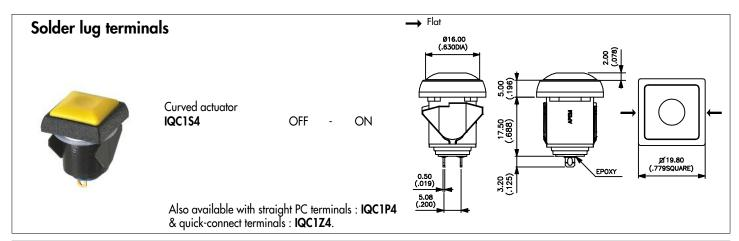


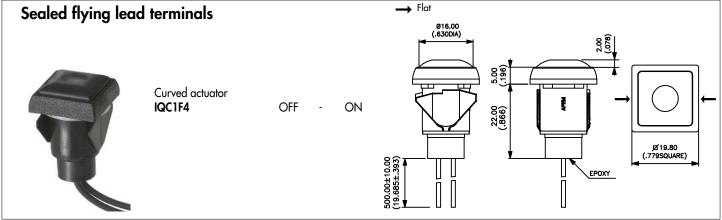
• Gold plated contacts











ACTUATOR COLOUR



1 : blue - 2 : black - 3 : green - 5 : yellow - 6 : red - 7 : white - 9 : orange - A : satin chrome - B : dark blue

BUSHING AND BEZEL FINISH



2: black (standard)