

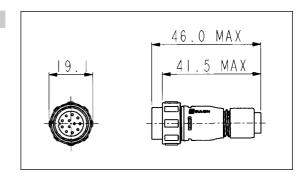
- Sealed to IP68 when mated
- IP68 rating tested at 1.054kg/sq cm (15lb/sq in) 10m depth for 2 weeks
- 2 and 3 pole 8A, 250V rating
- 4, 6 and 8 pole 5A, 125V rating
- 10 and 12 pole 1A, 50V rating
- 2.5mm contact engagement for electrical integrity
- 'Scoop proof' contacts
- Contact inserts are part of body moulding
- Cable range from 3 to 7mm
- Overall length (flex + flex in-line) 80mm
- Gold plated contacts
- Diameter over coupling ring 19.1mm

- Flex, Flex In-Line, Front Panel, Rear Panel and PCB mounting body styles
- Plug and Socket versions in all body styles
- Flame Retardant moulding material Polyamide UL94-V0
- Contacts supplied separately (except PCB version)
- Sealing caps available to maintain IP68 rating
- Secure sealing system
- Crimp and solder contacts
- PCB mounting connector supplied with contacts pre-loaded
- Front and rear panel mounting panel connectors
- UL, CSA and VDE approvals



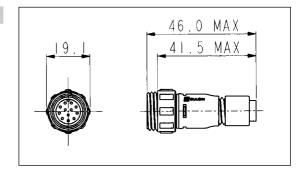


- Mates with Flex In-line or Panel mounting versions PX0411, PX0412 & PX0413
- Screw locking ring
- Contacts supplied separately



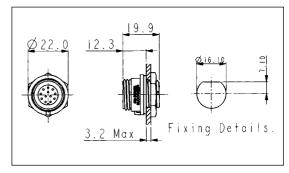
IN-LINE FLEX CABLE CONNECTOR PX0411/P PX0411/S

- Mates with Flex Cable connector PX0410
- For in-line cable connection
- Contacts supplied separately



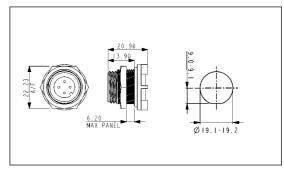


- Mates with Flex Cable connector PX0410
- Front Panel mounting
- Single hole fixing
- Contacts supplied separately



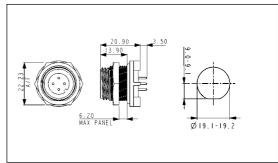


- Mates with Flex Cable connector PX0410
- Rear Panel mounting
- Single hole fixing
- Contacts supplied separately
- 2, 3, 4, 6, 8, 10 or 12 pole





- Mates with Flex Cable connector PX0410
- PCB Rear Panel mounting
- Straight PC spills
- Supplied with pre-loaded gold plated contacts
- 2, 3, 4, 6, 8, 10 or 12 pole







- Maintains IP68 Rating of Unmated Connectors
- PX0480. Fits PX0412 style (panel mounting)
- PX0480/1. Fits PX0411 style (flex in-line)
- PX0481. Fits PX0410 style (flex body)
 PX0484. Fits PX0413 styles (PCB and rear panel mount)

Gland Packs

Part No	Description
PX0482	Pack of 4 pairs cable glands and collets to suit cables from 3.0 to 5.0mm diameter.
PX0483	Pack of 4 pairs cable glands and collets to suit cables from 5.0 to 7.0mm diameter.

CRIMP CONTACTS

Pole	Current Rating	Pin	Socket	Pack Qty	Cable Acceptance (dia)
2, 3	8A	SA3350	SA3349	10	20 - 24 AWG
4, 6, 8	5A	SA3348	SA3347	10	22 - 26 AWG
10, 12	1A	SA3180	SA3179	10	24 - 28 AWG

SOLDER CONTACTS

Pole	Current Rating	Pin	Socket	Pack Qty	Cable Acceptance (dia)
2, 3	8A	SA3350/1	SA3349/1	10	20 - 24 AWG
4, 6, 8	5A	SA3348/1	SA3347/1	10	22 - 26 AWG
10, 12	1A	SA3180/1	SA3179/1	10	24 - 28 AWG

CONTACT INSERTION TOOLS

	Poles	Contact rating	Colour	Part No
Insertion/Extraction Tool	2,3	8A	Blue	13027/2
Insertion/Extraction Tool	4,6,8	5A	Red	13027/1
Insertion/Extraction Tool	10,12	1A	Green	13027

CRIMP TOOLS					
	Pole	Contact rating	Colour	Part No	
Positioner	2,3	8A	Blue	14025/8AMP	
Positioner	4,6,8	5A	Red	14025/5AMP	
Positioner	10,12	1A	Green	14025/1AMP	
8 Indent Crimp Tool for use with positioners				14025	

ORDERING INFORMATION

- Determine body style, i.e. PX0410 = flex body, PX0411 = flex in-line body.
- Determine number of contacts & type, i.e. 02 = 2 way, P = pin contacts.
- Determine cable range, i.e. 3035 = 3.0 to 3.5mm cable accommodation, not required for PX0412 or PX0413 (panel connectors).
- Choose appropriate contacts pack, i.e. SA3350 = pin contacts suitable for 2 & 3 way connectors, supplied in pack quantities of 10. Not needed for PX0413/PC as pre-loaded.
- Is a sealing cap required?
- Is an insertion tool required?
- Is a crimp tool required?



SPECIFICATION

Electrical:			
Poles:	2, 3	4, 6, 8	10, 12
Current Rating:	8A	5A	1A
Voltage Rating:	250Vac/dc	125Vac/dc	50Vac/dc
Contact Resistance:	<5 m Ω		
Insulation Resistance:	>106MΩ (@ 500V d.c.)		
AC Breakdown Voltage:	2.5kV		
Operating Temperature Range:	-40° to +80°C		
Approvals:	FL ® 4	&	

Approvals pending for PX0413

	-			
M	at	eri	al	•

Body Mouldings: Polyamide
Flammability Rating: UL94V-0

UV Resistance: To EN 50021:1999

Contacts: Copper alloy, Gold plated

O Rings: Nitrile
Panel Sealing O Ring: Nitrile

RoHS Compliant

Mechanical:

Sealing: IP68, EN 60529 tested @ 1.054kg/sq cm (15lb/sq in) 10m depth for 2 weeks

Cable Acceptance: 3.0 - 7.0mm

Contact Accommodation: 2, 3 pole, 20 - 24 AWG 4, 6, 8 pole, 22 - 26 AWG 10, 12 pole, 24 - 28 AWG

Termination: Crimp, solder and PCB

Insertion/Withdrawal Force:

 No. poles:
 2
 3
 4
 6
 8
 10
 12

 Insertion Force (typ):
 19N
 25N
 27N
 27N
 28N
 55N
 62N

 Withdrawal Force (typ):
 12N
 17N
 17N
 21N
 22N
 25N
 29N

1.36Nm (12lbf.in.)

Tightening Torques:
Panel mount (PX0412)
Front fixing nut:
Panel mount (PX0413)

Rear fixing nut: 1.36Nm (12lbf.in.)

Cable Retention force: 3mm dia 4.7mm dia

60N 80N

Dimensions:

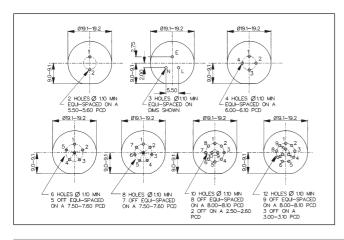
Overall dimensions of connectors when mated together

Flex + Flex In-Line 80mm
Dia. over coupling ring 19.1mm

PCB CONTACT LAYOUT

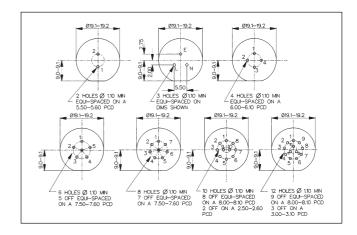
Sockets

Contact numbers viewed from rear of panel



Plugs

Contact numbers viewed from rear of panel



CONTACT LAYOUT



2 pole (8 Amp)



3 pole (8 Amp)



4 pole (5 Amp)



6 pole (5 Amp)



8 pole (5 Amp)



10 pole (1 Amp)



12 pole (1 Amp)



PX04xx / xx x / xxxx **Body Styles PX0410** = Flex body **PX0411** = Flex in-line body **PX0412** = Front panel mounting body **PX0413** = Rear panel/PCB mounting body Number Contacts **02** = 2 pole, **03** = 3 pole, **04** = 4 pole, **06** = 6 pole 08 = 8 pole, 10 = 10 pole, 12 = 12 pole(PXO413: 4, 6, 8, 10 & 12 pole only) Contact Type $\mathbf{P} = \text{Pin}, \mathbf{S} = \text{Socket}$ For PX0410 and PX0411 cable connectors - Cable Entry Size: **3035** = 3.0 - 3.5mm (Light Grey) **5055** = 5.0 - 5.5mm (Yellow) **5560** = 5.5 - 6.0mm **3540** = 3.5 - 4.0mm (Blue) (Grey) 4045 = 4.0 - 4.5 mm (Green) **6065** = 6.0 - 6.5mm (White) 6570 = 6.5 - 7.0 mm (Black) 4550 = 4.5 - 5.0 mm (Red) Cable gland and collet supplied in colour coded pairs. For PX0413 PCB/Rear Panel Mount: **PC** = Pre-loaded PC pins **Blank** = no pins supplied For PX0412 Front Panel Mount: Suffix not required - leave blank

Examples:

PX0410/10S/4045 = Flex cable connector, 10 socket contacts with gland and collet for

cables between 4.0 and 4.5mm diameter (supplied less contacts).

PX0412/08P = Front panel mounting connector, 8 pin contacts (supplied less contacts.)

 $PXO413/O6P = Rear \ panel \ mounting \ connector, \ for \ 6 \ pin \ contacts \ (supplied \ less \ contacts).$

PX0413/04P/PC = Rear panel/PCB connector, 4 pin contacts, PCB mounting (supplied with contacts loaded).