SIEMENS

Data sheet

3RR2143-1AW30



MONITORING RELAY ATTACHABLE TO CONTACTOR 3RT2. SIZE S00 BASIC, ANALOG ADJUSTMENT APPARENT CURRENT MONITORING 8 - 80 A, 50-60 HZ, 2-PHASE SUPPLY 24-240 V AC/DC 1 CO CONTACT MONITORING FOR CURRENT OVERSHOOT/UNDERSHOOT PHASE FAILURE, WIRE BREAK WITH OR W/O ERROR LOG ON-DELAY 0-60 S SPURIOUS PEAK SUPPR.0-30 S SWITCHING HYSTERESIS 6% SCREW TERMINAL

Figure similar

General technical data:		
product brand name		SIRIUS
Product designation	-	multi-phase current monitoring
Design of the product	-	multi-phase current monitoring
Size of contactor can be combined company-specific		S2
Protection class IP		
• on the front		IP20
• of the terminal		IP00
Insulation voltage for overvoltage category III	V	690
according to IEC 60664 with degree of pollution 3		
Rated value		
Installation altitude at height above sea level	m	2 000
maximum	_	
Ambient temperature		
 during storage 	°C	-40 +80
 during operation 	°C	-25 +60
Electromagnetic compatibility	-	IEC 60947-1 / IEC 61000-6-2 / IEC 61000-6-4
EMI immunity acc. to IEC 60947-1	-	ambience A (industrial sector)
EMC emitted interference acc. to IEC 60947-1	-	ambience A (industrial sector)
Shock resistance	-	10g / 11 ms
Vibration resistance		10 55 Hz / 0.35 mm
Surge voltage resistance Rated value	kV	6
Operating apparent output Rated value	V·A	4
Operating power Rated value	W	2.5
Equipment marking acc. to DIN 40719 extended		К
according to IEC 204-2 acc. to IEC 750		

Equipment marking acc. to DIN EN 61346-2		К
Mechanical service life (switching cycles) typical		10 000 000
Electrical endurance (switching cycles) at AC-15 at 230 V typical	_	100 000
Adjustable response delay time	_	
• when starting	S	0 60
 with lower or upper limit violation 	s	0 30
Stand-by time for restart after fault	S	0.3
Phase number		3
Number of monitored phases		2
Product function		
 Overcurrent monitoring 		Yes
 Undercurrent monitoring 		Yes
 Overcurrent and undercurrent monitoring 		Yes
 Apparent current monitoring 		Yes
 active current monitoring 		No
 undercurrent detection DC 		No
 undercurrent detection 1 phase 		No
Overcurrent detection DC		No
 Current window recognition DC 		No
 undercurrent detection 3 phases 		No
 Overcurrent detection 1 phase 		No
 Voltage window recognition 3 phase 		No
 Voltage window recognition 1 phase 		No
 phase sequence recognition 		No
 can be activated or deactivated phase sequence recognition 		No
• Auto-reset		Yes
• External reset		No
Manual RESET		Yes
Adjustable response value current	_	
• 1	А	8 80
• 2	А	8 80
Relative metering precision	_	
 relating to measuring range limit 	%	10
Type of current for monitoring	_	AC
Measurable current with AC	А	8 80
Relative switching hysteresis for measured current value	%	6.25
Response time maximum	ms	300
Relative repeat accuracy	%	2
Temperature drift per °C	%/°C	0.1
Ampacity		

 for permanent overcurrent maximum permissible 	A	80
 for overcurrent duration < 1 s maximum permissible 	A	1 600
Supply voltage:		
Type of voltage of the supply voltage		AC/DC
Supply voltage frequency 1	Hz	50 60
Supply voltage 1		
• for DC	V	24 240
• with AC		
— at 50 Hz	V	24 240
— at 60 Hz	V	24 240
Buffering time in the event of power failure minimum	ms	10

Auxiliary circuit:		
Circuit principle of the output relay		closed-circuit current
Operating current at 17 V minimum	mA	5
Number of CO contacts		
 for auxiliary contacts 		1
Operating current of the auxiliary contacts		
• at AC-15		
— at 24 V	А	3
— at 230 V	А	3
— at 400 V	А	3
• at DC-13		
— at 24 V	А	1
— at 125 V	А	0.2
— at 250 V	А	0.1

Inputs/ Outputs:

Short-circuit:

Installation/ mounting/ dimensions:			
mounting position		any	
Mounting type		direct mounting	
Width	mm	55	
Height	mm	99	
Depth	mm	112	
Required spacing with side-by-side mounting			
 forwards 	mm	0	
Backwards	mm	0	
• upwards	mm	0	
downwards	mm	10	

• at the side	mm	0
Required spacing for grounded parts		
• forwards	mm	10
Backwards	mm	0
• upwards	mm	10
• downwards	mm	10
• at the side	mm	10
Required spacing for live parts		
• forwards	mm	10
Backwards	mm	0
• upwards	mm	10
• downwards	mm	10
• at the side	mm	10

Connections/ Terminals:		
Type of electrical connection		
 for main current circuit 		screw-type terminals
 for auxiliary and control current circuit 		screw-type terminals
Product function		
 removable terminal for main circuit 		No
 removable terminal for auxiliary and control 		Yes
circuit		
Type of connectable conductor cross-section		
 for main contacts 		
— solid		2x (1 35 mm²), 1x (1 50 mm²)
— stranded		2x (1 35 mm²), 1x (1 50 mm²)
— finely stranded		
— with core end processing		2x (1 25 mm²), 1x (1 35 mm²)
 for AWG conductors 		
— for main contacts		2x (18 2), 1x (18 1)
— for auxiliary contacts		2x (20 14)
 for auxiliary contacts 		
— solid		1x (0.5 4 mm²), 2x (0.5 2.5 mm²)
— finely stranded		
— with core end processing		1x (0.5 2.5 mm²), 2x (0.5 1.5 mm²)
Tightening torque with screw-type terminals	N∙m	0.8 1.2
Certificates/ approvals:		
Certificate of suitability		CE / UL / CSA

General Proc	duct Approval	Declaration of Conformity	other	
(SA)	EHC	EG-Konf.	<u>Confirmation</u>	Environmental Confirmations

UL/CSA ratings:	
Contact rating of the auxiliary contacts acc. to UL	B300 / R300
Safety related data:	
Protection against electrical shock	finger-safe when touched vertically from front acc. to
	IEC 60529
Further information	
Information- and Downloadcenter (Catalogs, Brochures http://www.siemens.com/industrial-controls/catalogs	s,)

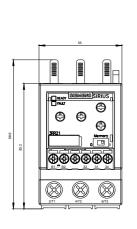
Industry Mall (Online ordering system) http://www.siemens.com/industrymall

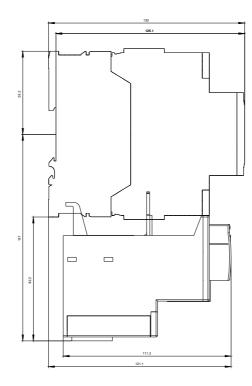
Cax online generator

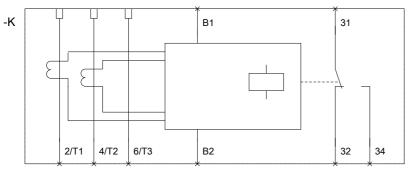
http://support.automation.siemens.com/WW/CAXorder/default.aspx?lang=en&mlfb=3RR21431AW30

Service&Support (Manuals, Certificates, Characteristics, FAQs,...) https://support.industry.siemens.com/cs/ww/en/ps/3RR21431AW30

Image database (product images, 2D dimension drawings, 3D models, device circuit diagrams, EPLAN macros, ...) http://www.automation.siemens.com/bilddb/cax_de.aspx?mlfb=3RR21431AW30&lang=en







last modified:

27.04.2015