SIEMENS

Data sheet 3RT2038-1AP00



CONTACTOR,AC3:37KW/400V, 1NO+1NC, 230V AC 50HZ, 3-POLE, SIZE S2, SCREW TERMINAL

Figure similar

product brand name	SIRIUS
Product designation	3RT2 contactor

General technical data:	
Product expansion function module for	No
communication	
Insulation voltage	
Rated value	690 V
maximum permissible voltage for safe isolation	400 V
between coil and main contacts acc. to EN 60947-1	
Degree of pollution	3
Shock resistance	
at rectangular impulse	
— with AC	11.8g / 5 ms, 7.4g / 10 ms
• with sine pulse	
— with AC	18.5g / 5 ms, 11.6g / 10 ms
Surge voltage resistance Rated value	6 kV
Mechanical service life (switching cycles)	
 of the contactor typical 	10 000 000
 of the contactor with added electronics- 	5 000 000
compatible auxiliary switch block typical	
 of the contactor with added auxiliary switch 	10 000 000
block typical	
Thermal short-time current restricted to 10 s	640 A
Protection class IP	
• on the front	IP00

Q
Q
3
0
3
690 V
090 V
00.4
90 A
90 A
80 A
80 A
80 A
80 A
58 A
55 A
55 A
4.5 A
1 A
0.4 A
0.25 A
35 A
2.5 A
1 A
0.1 A
0.06 A
55 A
45 A
5 A

— at 440 V Rated value	1 A
— at 600 V Rated value	0.8 A
• at DC-3 at DC-5	
— at 110 V Rated value	25 A
— at 220 V Rated value	5 A
— at 24 V Rated value	55 A
— at 440 V Rated value	0.27 A
— at 600 V Rated value	0.16 A
Operating current with 3 current paths in series	
• at DC-1	
— at 24 V Rated value	55 A
— at 110 V Rated value	55 A
— at 220 V Rated value	45 A
— at 440 V Rated value	2.9 A
— at 600 V Rated value	1.4 A
• at DC-3 at DC-5	
— at 110 V Rated value	55 A
— at 220 V Rated value	25 A
— at 24 V Rated value	55 A
— at 440 V Rated value	0.6 A
— at 600 V Rated value	0.6 A
Operating power	
• at AC-1	
— at 230 V at 60 °C Rated value	28 kW
— at 400 V at 60 °C Rated value	49 kW
— at 690 V at 60 °C Rated value	85 kW
Operating power for ≥ 200000 operating cycles at AC-4	
• at 400 V Rated value	15.8 kW
• at 690 V Rated value	21.8 kW
Active power loss at AC-3 at 400 V for rated value of the operating current per conductor	5.7 W
Operating frequency	
• at AC-1 maximum	700 1/h
• at AC-2 maximum	350 1/h
• at AC-3 maximum	500 1/h
at AC-4 maximum	150 1/h
No-load switching frequency	
• with AC	5 000 1/h
Control circuit/ Control:	
Type of voltage of the control supply voltage	AC

	_
Control supply voltage with AC	220.17
at 50 Hz Rated value	230 V
Operating range factor control supply voltage rated value of the magnet coil with AC	
• at 50 Hz	0.8 1.1
Apparent pick-up power of the magnet coil with AC	
● at 50 Hz	190 V·A
Apparent holding power of the magnet coil with AC	
● at 50 Hz	16 V·A
Closing delay	
• with AC	10 80 ms
Opening delay	
• with AC	10 18 ms
Arcing time	10 20 ms
Auxiliary circuit:	
Number of NC contacts	
• for auxiliary contacts	
— instantaneous contact	1
Number of NO contacts	
 for auxiliary contacts 	
— instantaneous contact	1
Product expansion Auxiliary switch	Yes
Operating current at AC-12 maximum	10 A
Operating current at AC-15	
• at 230 V Rated value	10 A
• at 400 V Rated value	3 A
• at 690 V Rated value	1 A
Operating current at DC-12	
• at 60 V Rated value	6 A
● at 110 V Rated value	3 A
● at 125 V Rated value	2 A
• at 220 V Rated value	1 A
● at 600 V Rated value	0.15 A
Operating current at DC-13	
• at 24 V Rated value	10 A
● at 60 V Rated value	2 A
● at 110 V Rated value	1 A
• at 125 V Rated value	0.9 A
• at 220 V Rated value	0.3 A
• at 600 V Rated value	0.1 A
Contact reliability of the auxiliary contacts	1 faulty switching per 100 million (17 V, 1 mA)

UL/CSA ratings:	
Full-load current (FLA) for three-phase AC motor	
● at 480 V Rated value	65 A
● at 600 V Rated value	62 A
yielded mechanical performance [hp]	
 for single-phase AC motor 	
— at 110/120 V Rated value	5 hp
— at 230 V Rated value	15 hp
• for three-phase AC motor	
— at 200/208 V Rated value	20 hp
— at 220/230 V Rated value	25 hp
— at 460/480 V Rated value	50 hp
— at 575/600 V Rated value	60 hp
Contact rating of the auxiliary contacts acc. to UL	A600 / P600

Short-circuit:

Design of the fuse link

• for short-circuit protection of the main circuit

— with type of assignment 1 required

— with type of assignment 2 required

• for short-circuit protection of the auxiliary switch required

gL/gG NH 3NA, DIAZED 5SB, NEOZED 5SE: 250 A gL/gG NH 3NA, DIAZED 5SB, NEOZED 5SE: 160 A fuse gL/gG: 10 A

Installation/ mounting/ dimensions:	
mounting position	+/-180° rotation possible on vertical mounting surface; can be tilted forward and backward by +/- 22.5° on vertical mounting surface
Mounting type	screw and snap-on mounting onto 35 mm standard mounting rail according to DIN EN 50022
 Side-by-side mounting 	Yes
Height	113.4 mm
Width	55 mm
Depth	130 mm
Required spacing	
with side-by-side mounting	
— forwards	0 mm
— Backwards	0 mm
— upwards	0 mm
— downwards	0 mm
— at the side	0 mm
• for grounded parts	
— forwards	0 mm
— Backwards	0 mm
— upwards	50 mm

— at the side	6 mm
— downwards	50 mm
• for live parts	
— forwards	0 mm
— Backwards	0 mm
— upwards	50 mm
— downwards	50 mm
— at the side	6 mm

Connections/ Terminals:	
Type of electrical connection	
• for main current circuit	screw-type terminals
 for auxiliary and control current circuit 	screw-type terminals
Type of connectable conductor cross-section	
• for main contacts	
 single or multi-stranded 	2x (1 35 mm²), 1x (1 50 mm²)
 finely stranded with core end processing 	2x (1 25 mm²), 1x (1 35 mm²)
 for AWG conductors for main contacts 	2x (18 2), 1x (18 1)
• for auxiliary contacts	
 single or multi-stranded 	2x (0,5 1,5 mm²), 2x (0,75 2,5 mm²)
 finely stranded with core end processing 	2x (0.5 1.5 mm²), 2x (0.75 2.5 mm²)
• for AWG conductors for auxiliary contacts	2x (20 16), 2x (18 14)

Safety related data:	
Proportion of dangerous failures	
 with low demand rate acc. to SN 31920 	40 %
 with high demand rate acc. to SN 31920 	73 %
Product function	
 Mirror contact acc. to IEC 60947-4-1 	Yes
• positively driven operation acc. to IEC 60947-5-	No
1	
Protection against electrical shock	finger-safe when touched vertically from front acc. to IEC 60529

S2
2 000 m
-25 +60 °C
-55 +80 °C

Certificates/ approvals:

Mechanical data:

General Product Approval

other







Confirmation

Environmental Confirmations

Further information

Information- and Downloadcenter (Catalogs, Brochures,...)

http://www.siemens.com/industrial-controls/catalogs

Industry Mall (Online ordering system)

http://www.siemens.com/industrymall

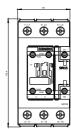
Cax online generator

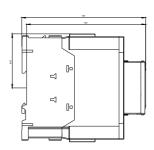
http://support.automation.siemens.com/WW/CAXorder/default.aspx?lang=en&mlfb=3RT20381AP00

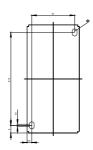
Service&Support (Manuals, Certificates, Characteristics, FAQs,...)

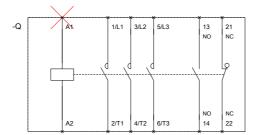
https://support.industry.siemens.com/cs/ww/en/ps/3RT20381AP00

Image database (product images, 2D dimension drawings, 3D models, device circuit diagrams, EPLAN macros, ...) http://www.automation.siemens.com/bilddb/cax_de.aspx?mlfb=3RT20381AP00&lang=en









X

last modified:

14.05.2015