## **SIEMENS**

Data sheet 3RF21 70-1AA45



SEMICONDUCTOR RELAY 3RF2, 1-PH. WIDTH 22.5 MM, 70 A 48-600V / 4-30V DC SCREW CONNECTION BLOCKING VOLTAGE 1200V

General technical data:	
product brand name	SIRIUS
Product designation	solid-state relay
Product function	zero-point switching
Number of poles for main current circuit	1
Protection class IP	IP20
Product designation _1 of the accessories that can be ordered	terminal cover
Manufacturer article number _1 of the accessories that can be ordered	3RF2900-3PA88
Product designation _2 of the accessories that can be ordered	power regulator
Manufacturer article number _2 of the accessories that can be ordered	3RF2990-0HA16
Product designation _3 of the accessories that can be ordered	converter
Manufacturer article number _3 of the accessories that can be ordered	3RF2900-0EA18
Product designation _4 of the accessories that can be ordered	load monitoring

Manufacturer article number _4 of the accessories that can be ordered		3RF2990-0GA16
Product designation _5 of the accessories that can be ordered		load monitoring, basis
Manufacturer article number _5 of the accessories that can be ordered		3RF2920-0FA08
Ambient temperature		
<ul><li>during operation</li></ul>	°C	-25 +60
during storage	°C	-55 <b>+</b> 80
Installation altitude at height above sea level maximum	m	1 000
Vibration resistance acc. to IEC 60068-2-6		2g
Shock resistance acc. to IEC 60068-2-27		15g / 11 ms
Equipment marking acc. to DIN 40719 extended according to IEC 204-2 acc. to IEC 750		К
Equipment marking acc. to DIN EN 61346-2		Q
Number of NC contacts for auxiliary contacts		0
Number of NO contacts for auxiliary contacts		0
Number of CO contacts for auxiliary contacts		0
Main circuit:		
Number of NO contacts for main contacts		1
Number of NC contacts for main contacts		0
Operating current		
Rated value maximum	Α	70
• at AC-51 Rated value	Α	50
• minimum	mA	500
Operating voltage at AC		
● at 50 Hz Rated value	V	48 600
● at 60 Hz Rated value	V	48 600
Operating range relative to the operating voltage at AC		
● at 50 Hz	V	40 660
● at 60 Hz	V	40 660
Operating frequency Rated value	Hz	50 60
Relative symmetrical tolerance of the operating frequency	%	10
Insulation voltage Rated value	V	600
Rate of voltage rise at the thyristor for main contacts maximum permissible	V/µs	1 000
Blocking voltage at the thyristor for main contacts maximum permissible	V	1 200
Reverse current of the thyristor	mA	10
Derating temperature	°C	40
Active power loss total typical	W	94

Apparent power loss maximum	V·A	94
Surge current resistance Rated value	Α	1 200
I2t value maximum	A²·s	7 200
Short-circuit protection, design of the fuse link		

Control circuit/ Control:		
Type of voltage of the control supply voltage		DC
Control supply voltage 1		
• at DC		
— Initial rated value	V	4
— Final rated value	V	30
Control supply voltage		
<ul> <li>at DC Full-scale value for signal&lt;0&gt; recognition</li> </ul>	V	1
Control current		
<ul> <li>at minimum control supply voltage</li> </ul>		
— at DC	mA	2
• at DC Rated value	mA	15

Installation/ mounting/ dimensions:		
Mounting type		screw fixing
Mounting type Side-by-side mounting		Yes
Design of the thread of the screw for securing the equipment		M4
Tightening torque of the screw for securing the equipment	N·m	1.5
Width	mm	22.5
Height	mm	85
Depth	mm	48

Connections/ Terminals:		
Type of electrical connection for main current circuit		screw-type terminals
Design of the thread of the connection screw for main contacts		M4
Tightening torque for main contacts with screw-type terminals	N·m	2 2.5
Tightening torque [lbf·in] for main contacts with screw-type terminals	lbf∙in	7 10.3
Type of connectable conductor cross-section		
• for main contacts		
— solid		2x (1.5 2.5 mm²), 2x (2.5 6 mm²)
— finely stranded		
<ul> <li>— with core end processing</li> </ul>		2x (1 2.5 mm²), 2x (2.5 6 mm²), 1x 10 mm²
• for AWG conductors		
— for main contacts		2x (14 10)
— for auxiliary and control contacts		1x (AWG 20 12)

• for auxiliary and control contacts		
— solid		1x (0.5 2.5 mm²), 2x (0.5 1.0 mm²)
— finely stranded		
<ul> <li>— with core end processing</li> </ul>		1x (0.5 2.5 mm²), 2x (0.5 1.0 mm²)
<ul> <li>— without core end processing</li> </ul>		1x (0.5 2.5 mm²), 2x (0.5 1.0 mm²)
Connectable conductor cross-section		
• for main contacts		
<ul><li>— single or multi-stranded</li></ul>	mm²	1.5 6
— finely stranded		
<ul> <li>— with core end processing</li> </ul>	mm²	1 10
<ul> <li>for auxiliary and control contacts</li> </ul>		
— solid	mm²	0.5 2.5
— finely stranded		
<ul> <li>— with core end processing</li> </ul>	mm²	0.5 2.5
<ul> <li>— without core end processing</li> </ul>	mm²	0.5 2.5
AWG number as coded connectable conductor cross		
section		
• for main contacts		14 10
for auxiliary and control contacts		20 12
Type of electrical connection for auxiliary and control current circuit		screw-type terminals
Design of the thread of the connection screw of the auxiliary and control contacts		M3
Wire stripping length of the cable		
• for main contacts	mm	7
<ul> <li>for auxiliary and control contacts</li> </ul>	mm	7
Tightening torque for auxiliary and control contacts with screw-type terminals	N·m	0.5 0.6
Tightening torque [lbf-in] for auxiliary and control contacts with screw-type terminals	lbf∙in	4.5 5.3

Certificates/ approvals:

General Product Approval EMC Declaration of Conformity Certificates











Typprüfbescheinigu ng/Werkszeugnis

## other

Umweltbestätigung

## Further information

Short-circuit protection, design of the fuse link

https://www.automation.siemens.com/cd-static/material/info/3RF21\_eng.pdf

Information- and Downloadcenter (Catalogs, Brochures,...)

http://www.siemens.com/industrial-controls/catalogs

Industry Mall (Online ordering system)

http://www.siemens.com/industrymall

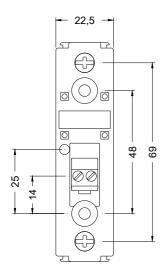
Cax online generator

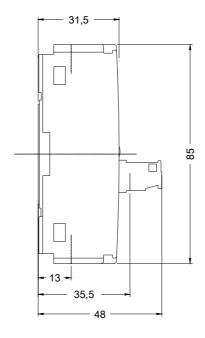
 $\underline{\text{http://support.automation.siemens.com/WW/CAXorder/default.aspx?lang=en\&mlfb=3RF21701AA45}$ 

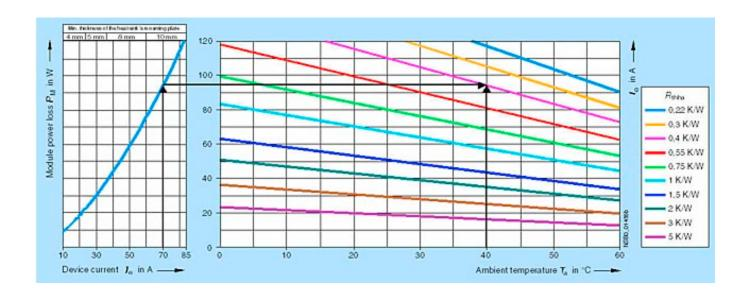
Service&Support (Manuals, Certificates, Characteristics, FAQs,...)

https://support.industry.siemens.com/cs/ww/en/ps/3RF21701AA45

Image database (product images, 2D dimension drawings, 3D models, device circuit diagrams, EPLAN macros, ...) <a href="http://www.automation.siemens.com/bilddb/cax\_de.aspx?mlfb=3RF21701AA45&lang=en">http://www.automation.siemens.com/bilddb/cax\_de.aspx?mlfb=3RF21701AA45&lang=en</a>







last modified: 17.07.2015